# PRODUCT SPECIFICATIONS 300DVB Direct Vent Fireplace System





## **ACTUAL DIMENSIONS**

Actual size: 331/16" W x 337/8" H x 14" D (839 mm x 860 mm x 355 mm)

Viewing area: 27"W x 18"H

(686 mm x 711 mm)

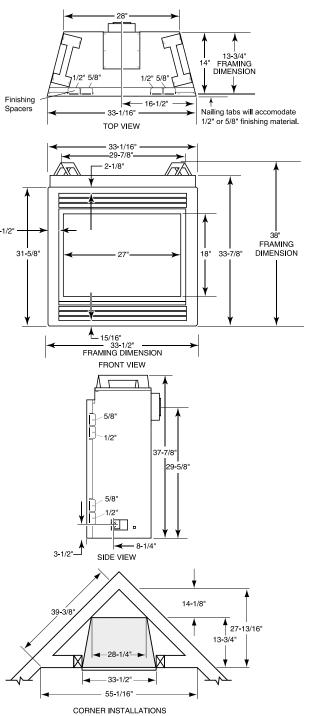
Framing Dimensions: 331/2" W x 38" H x 133/4" D

(851 mm x 965 mm x 349 mm)

## FIELD INSTALLED ACCESSORIES

- Removeable unitized louver system for top & bottom
- Curved Trim: Black
- Medium Trim Kit: Black
- Variable Thermostat Controlled Forced Air Blower (160 CFM) BLOT
- Fan & Cord: FK12 (160 CFM)
- FK12 Speed Control: SCVS
- Tavern Brown firebrick
- Cottage Red firebrick
- Cottage Clay firebrick
- Ambient Technologies™ Remote Controls and Thermostats
- Safety Screen Barrier Included

## FRAMING DIMENSIONS

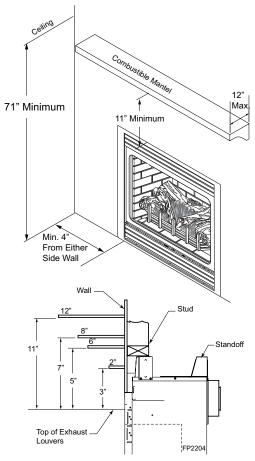


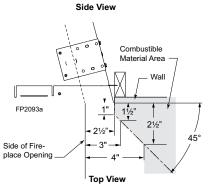
## PRODUCT SPECIFICATIONS 300DVB Direct Vent Fireplace System



#### **MANTEL CLEARANCES**

**NOTE:** The combustible area above the facing must not protrude more than 1/2" from the facing. If it does, it is considered a mantel and must meet the mantel requirements listed in the owner's manual.





## **TECHNICAL SPECIFICATIONS**

Max. Btu Input: 21,000 BTU/HR

Ignition System: Signature Command System

Gas Type: Natural or LP

Flue Type: SLP

Termination: Rear/Top Vent Convertible

Clearance to Flue for Interior: 3" Top, 1" Bottom and Sides\*\*

Clearance to Flue for Outside Wall: 1"

Clearance to Fireplace: 1/2"

**CSA Design Certified** 

## **CLEARANCE TO FLUE**

Minimum 4" (102 mm) clearance to the top along horizontal

length until flue penetrates outside wall\*

Minimum of 1" (25 mm) clearance to combustibles permitted

at outside wall

### **CLEARANCE TO COMBUSTIBLES**

Fireplace: 0" clearance to standoffs on all sides Floor of Unit to Ceiling: 71" (1.83 m) to combustibles

Firebox Opening to Wall: 4" (102 mm)

Hearth Requirement: 0"

## **EFFICIENCY DATA**

Thermal Efficiency: Up to 80% AFUE Efficiency: Up to 63.2%

P4 Canada Efficiency: 61.8% (Nat) / 55.7% (LP)

\*When vertical rise is 7 1/2' (2.29 mm) or higher from base of unit, the horizontal vent clearance to combustibles is 1" (25 mm) on all sides.











149 Cleveland Drive, Paris, Kentucky 40361 www.majesticproducts.com

To avoid personal injury or property damage, the product described by this brochure must be installed, operated and maintained in strict compliance with the instructions packaged with the product and all applicable building or fire codes. Contact local building or fire officials about restrictions and installation inspection requirements. All photographs and drawings on this brochure are for illustrative purposes only and are not intended for, nor should they be used as a substitute for the instructions packaged with the unit. Appearance and specifications of the product are subject to change without notice. ©2015 Hearth & Home Technologies® 1115v3